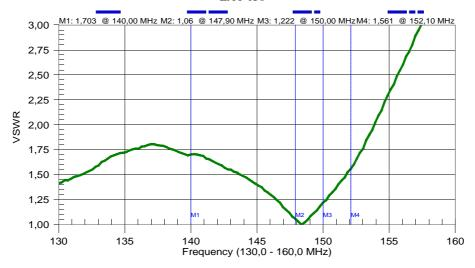
## Directional antenna LAY 150



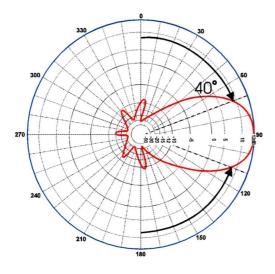
A typical 11-element Yagi antenna matching with a loop. A duraluminium construction may be fold out to transport. All screw connections are made of stainless steel, a PA7 alloy ensures required stiffness. A practical mounting enables install at vertical and horizontal polarization. Dimensions of antenna were optimized with a special consideration of wide bandwidth and keeping a high gain. The antenna may be produced for another frequency from the range  $140-460\,\mathrm{MHz}$ .

ELECTRICAL	
Gain (ref. to λ/2 dipole)	12 dB
Radiation pattern	Directional
Impedance	50 Ω
Antenna type	YAGI
VSWR	<u>&lt;</u> 1,25
Maximum power	250 W
Bandwidth	144-150 MHz
Horizontal radiation pattern code (H-plane)	020EB10 (CEPT Recommendation T/R 25-08)
Vertical radiation pattern code (E-plane)	016EB10 (CEPT Recommendation T/R 25-08)
MECHANICAL	
Connector	UC1, N, 7/16
Material	Aluminium PA7, stainless steel
Polarization	Horizontal/Vertical
Diameter of mounting mast	40-80 mm
Weight	10,5 kg
Lightning protecion	galvanic at the antenna corpus
Total length	2300,00 mm
Warranty period	2 years
Packaging	Carton box
Wind speed	45 m/s
CLIMATIC CONDITIONS	
Temperature range	-40°C ÷ +70°C
Humidity	≤ 100% at +40°C

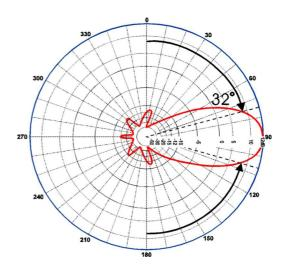
## VSWR LAY 150



Resolution: 130 CAL:ON(COAX) CW: OFF
Date: Time:
Model: S331A Serial #: 00036029 Smoothing: 0



Horizontal radiation pattern



Vertical radiation pattern



Mounting details



## P.U.P. Net-Com

41-902 Bytom, ul.Piekarska 102/7 tel./fax (32) 282-68-21, 0601-22-08-97

www.net-com.bytom.pl e-mail: biuro@net-com.bytom.pl

P.U.P. NET-COM 2008 wszelkie prawa zastrzeż